

F

Monday 8 November 2021 – Morning

GCSE (9-1) Mathematics

J560/03 Paper 3 (Foundation Tier)

Time allowed: 1 hour 30 minutes

You can use:

- a scientific or graphical calculator
- · geometrical instruments
- · tracing paper



Please write clearly in black ink. Do not write in the barcodes.									
Centre number						Candidate number			
First name(s)									
Last name									

INSTRUCTIONS

- Use black ink. You can use an HB pencil, but only for graphs and diagrams.
- Write your answer to each question in the space provided. You can use extra paper if you need to, but you must clearly show your candidate number, the centre number and the question numbers.
- Answer **all** the questions.
- Where appropriate, your answer should be supported with working. Marks might be given for using a correct method, even if your answer is wrong.
- Use the π button on your calculator or take π to be 3.142 unless the question says something different.

INFORMATION

- The total mark for this paper is 100.
- The marks for each question are shown in brackets [].
- This document has 24 pages.

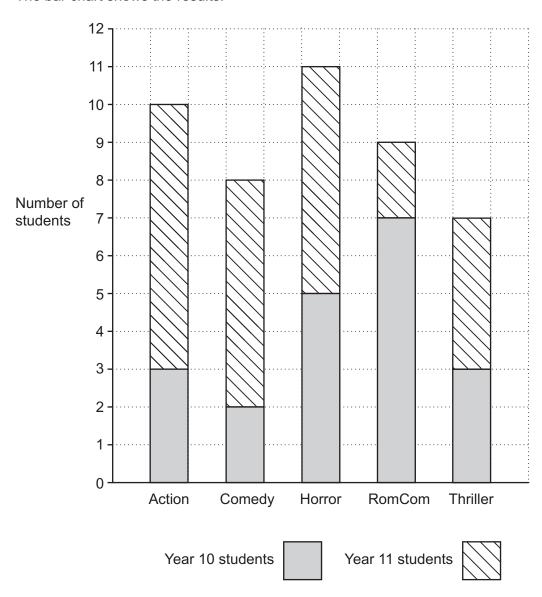
ADVICE

· Read each question carefully before you start your answer.



Answer all the questions.

1 In a survey, some students chose their favourite type of film from a list of five. The bar chart shows the results.



(a) (i) How many students chose Action films?

	(a)(i)	 1
(ii)	(ii) How many Year 11 students chose Action films?	

(ii)[1]

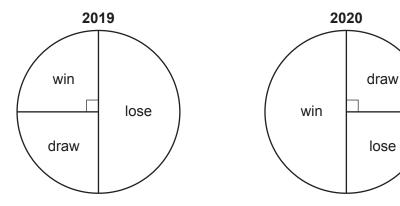
(b)	What type of film was chosen by the most Year 10 students?	
(c)	(b) How many Year 10 students took part in the survey?	[1]
(0)	riow many real to students took part in the survey?	
	(c)	[2]
(d)	45 students took part in the survey.	
	Write the ratio	
	number of Year 10 students taking part : number of Year 11 students taking part	
	in its simplest form.	
	(4)	[0]
	(d): :	[၁]

2		your calculator to work out. $\sqrt{196} + 29$		
	(b)	4 ⁵	(a)	[1]
			(b)	[1]

3 There are 150 coins in a jar. 20% of the coins are 10p coins. $\frac{3}{10}$ of the coins are 20p coins. The rest of the coins are 50p coins.

Work out the total value, in £, of the 150 coins. You must show your working.

4 A sports team played the same number of matches in 2019 and 2020. The two pie charts summarise their results.



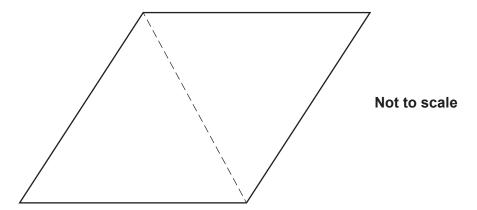
(a) What fraction of the matches did the team win in 2019?

	(a)	[1]
(b)	Did the team's results improve in 2020? Explain how you know.			
	because		г	

5 Increase 600 by 17%.

.....[3]

6 The diagram shows how a rhombus is made by joining two **equilateral** triangles.



(a) Find the size of each interior angle of the rhombus.

(2)	0	0	0	c	۱ د	Γ4 [.]
(a)	,	,	,		ı	יי.

(b) The same rhombus can be made by joining two copies of an **isosceles** triangle.

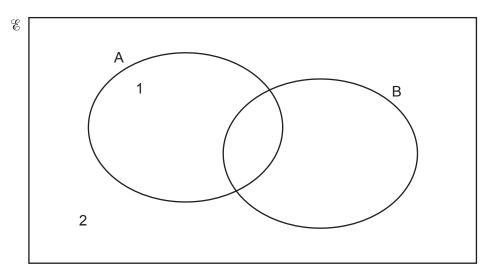
Find the size of each angle of the isosceles triangle.

/h\	. 0	0	0	LO.
(D)	۱ ,		,	[4

7	Rowan's bath has a hot tap and a cold tap. When turned on full, each tap on its own will fill the bath in 6 minutes.
	Rowan turns both taps on full.
	How long will it take to fill the bath?
	minutes [2]
8	Simplify.
	5t-3u-t+5u
	[2]

- **9** % = {1, 2, 3, 4, 5, 6, 7, 8, 9, 10, 11, 12, 13, 14, 15, 16} Set A = {odd numbers} Set B = {multiples of 5}
 - (a) The elements 1 and 2 have been entered on this Venn diagram.

Complete the Venn diagram to show all of the elements.



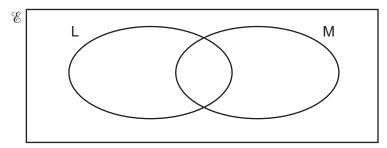
[3]

(b) % = {all positive integers}
 Set L = {odd numbers}
 Set M = {multiples of 2}

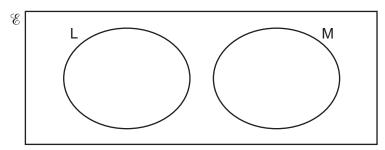
Three Venn diagrams, numbered 1 to 3, are shown below.

Which diagram best shows the relationship between Set L and Set M? Give a reason for your choice.

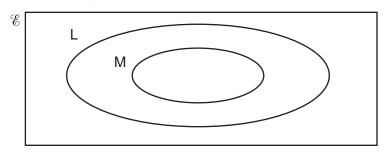
Venn diagram 1:



Venn diagram 2:

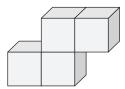


Venn diagram 3:



10 A student has some cubes that are all the same size. Each cube is 3 cm by 3 cm by 3 cm.

They put 4 of these cubes together to make this shape.



Calculate the surface area of the shape.

 cm^2	[4]
	F . 7

11	Here are	some	algebraic	statements.
	i ioio aio	001110	aigobiaio	otatorriorito.

$$v = u + at$$
 $a + 2b$ $3(x + 2) = 3x + 6$ $2y < x$ $2x = 5$

From the list above, write down an example of each of the following.

(a) An expression.

(a)	 [1]	
` '		

(b) An inequality.

(c) An equation.

12 Rearrange this formula to make *w* the subject.

$$P = 2w + 2h$$

.....[2]

© OCR 2021

	12
13	Ellis has 28 m of ribbon. They cut the ribbon into lengths of 60 cm.
	What is the least length of ribbon, in cm, that can be left over? You must show your working.
	cm [5]

14 This table shows the names and areas of five lakes.

Name of Lake	Area in km ²
Ladoga	1.81 × 10 ⁴
Mweru	5.12 × 10 ³
Tana	3.20×10^{3}
Topozero	9.86×10^{2}
Victoria	6.89×10^{4}

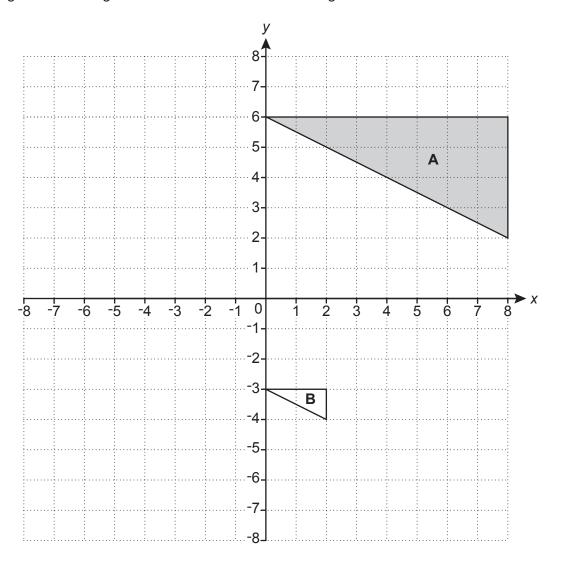
	Tana	3.20×10^{3}			
	Topozero	9.86×10^{2}			
	Victoria	6.89×10^{4}			
(a)	Write the area of L	ake Mweru as an ordina	ary num	ber.	
			(a)		km² [1]
(b)	Write the lakes in t	the order of their area, s	starting v	vith the smallest .	
					[2]
	smallest				largest
(c)		rence between the area in standard form, correc		e Ladoga and Lake Tana. gnificant figures.	

(c)km² [4]

Turn over © OCR 2021

15	Azn	ni, Beth and Callum share a flat.
	(a)	The monthly rent is £760. They share the rent in the ratio 2 : 3 : 3.
		How much does Beth pay for rent each month?
		(a) £[2]
	(b)	Azmi, Beth and Callum also share the fuel bill in the ratio 2 : 3 : 3. Callum pays £36 for fuel each month.
		How much does Azmi pay for fuel each month?
		(b) £[2]

16 Triangle A and triangle B are drawn on the coordinate grid.



(a)	Reflect triangle A in the line $x = 0$.	[2]
(b)	Describe fully the single transformation that maps triangle A onto triangle B	

(b) Describe fully the **single** transformation that maps triangle **A** onto triangle **B**.

17 Ling throws a six-sided dice 300 times.

The table shows the frequencies of their results.

(a) Complete the table to show the relative frequencies.

Number on dice	1	2	3	4	5	6
Frequency	42	27	57	60	39	75
Relative frequency			0.19			

[2]

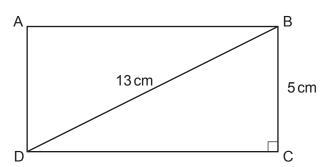
(b)	Ling thinks that the dice may be biased.			
	(i)	Explain why evidence from the table could support their opinion.		
		[1]		
	(ii)	Explain why the dice may, in fact, not be biased.		

18	A carpenter measures the length, <i>k</i> metres, of a piece of wood.						
	They write						
	$3.35 \leqslant k < 3.45.$						
	(a) Put rings around all possible values of <i>k</i> in the list below.						
		3.3	349	3.39	3.44	3.45	3.55
							[2]
	(b)	Гhe ca	arpenter says				
	$3.35 \le k < 3.45$ means that the length of the piece of wood is 3.4 metres correct to the nearest centimetre.			res correct to the			
	(i) Explain how you know that she is incorrect.						
							[1]
	(i	ii) C	omplete the inte	erval for 3.4 m, co	rrect to the neare	st centimetre.	
					3.395 ≤ <i>k</i> <		[1]

		18
19	(a)	Amit says
		My normal typing speed is 40 words per minute. Therefore, I estimate that my normal typing speed is about 210 characters per minute.
		Each letter, space and piece of punctuation counts as a character.
		How many letters per word is Amit most likely to have used in making the estimate? Show how you decide.
		(a)[3]
	(b)	Amit starts some homework at their normal typing speed. Amit types 52 words in 1 minute 12 seconds.
	(b)	
	(b)	Amit types 52 words in 1 minute 12 seconds. What may be true about the length of the words that Amit has just typed?
	(b)	Amit types 52 words in 1 minute 12 seconds. What may be true about the length of the words that Amit has just typed?
	(b)	Amit types 52 words in 1 minute 12 seconds. What may be true about the length of the words that Amit has just typed?
	(b)	Amit types 52 words in 1 minute 12 seconds. What may be true about the length of the words that Amit has just typed?
	(b)	Amit types 52 words in 1 minute 12 seconds. What may be true about the length of the words that Amit has just typed?
	(b)	Amit types 52 words in 1 minute 12 seconds. What may be true about the length of the words that Amit has just typed?

.....[3]

20 The diagram shows rectangle ABCD.



Not to scale

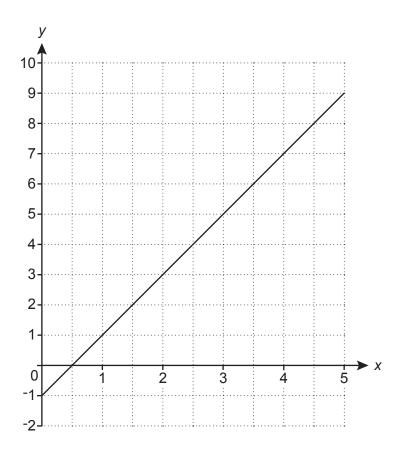
 $DB = 13 \, cm \text{ and } BC = 5 \, cm.$

Calculate the area of the rectangle. You must show your working.

2	
 cm	151

(a)	A si	A straight line has the equation $y = 2x - 1$.		
	Wri	te down the gradient of the line.		
		(a)[1]		
(b)	Her	e are the equations of four straight lines.		
	<i>y</i> =	$2x + 3$ $y = 1 - x$ $y = \frac{1}{2}x + 4$ $y = x - 1$		
	(i)	Which of the four straight lines is parallel to $y = 2x - 1$?		
		(b)(i)[1]		
	(ii)	A student says		
		y = $\frac{1}{2}x$ + 4 is the steepest of the four straight lines because it has the largest number added.		
		Explain why the student is wrong.		
		[1]		

(c) Here is part of the graph of y = 2x - 1.

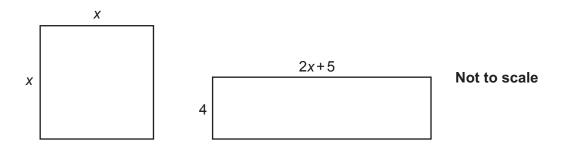


The line continues to the right.

Will the line pass above, below or through the point (45, 90)? Show how you decide.

The line $y = 2x - 1$ will pass	the point (45, 90) because

22 In this question, all measurements are in centimetres.



The square and the rectangle have the same area.

(a) Show that
$$x^2 - 8x - 20 = 0$$
. [3]

(b) Solve
$$x^2 - 8x - 20 = 0$$
.

(b)
$$x = \dots$$
 or $x = \dots$ [3]

(c)	Exp	lain why one of the answers in part (b) is not	possible in the context of the question.
			[1]
(d)	Wri	e down the following.	
	(i)	The area of the square.	
	(ii)	(d)(i The length of the rectangle.) cm ² [1]
		(ii) cm [1]

Turn over for Question 23

23 A bag of sweets contains jellies, mints and toffees.

The ratio of jellies to mints is n : 2. The ratio of mints to toffees is 5 : 3n.

Work out the ratio of jellies to toffees. Give your answer in its simplest form.

	r 4 :
 · · · · · · · · · · · · · · · · · · ·	14

END OF QUESTION PAPER



Copyright Information

OCR is committed to seeking permission to reproduce all third-party content that it uses in its assessment materials. OCR has attempted to identify and contact all copyright holders whose work is used in this paper. To avoid the issue of disclosure of answer-related information to candidates, all copyright acknowledgements are reproduced in the OCR Copyright Acknowledgements Booklet. This is produced for each series of examinations and is freely available to download from our public website (www.ocr.org.uk) after the live examination series.

If OCR has unwittingly failed to correctly acknowledge or clear any third-party content in this assessment material, OCR will be happy to correct its mistake at the earliest possible opportunity.

For queries or further information please contact The OCR Copyright Team, The Triangle Building, Shaftesbury Road, Cambridge CB2 8EA.

OCR is part of the Cambridge Assessment Group; Cambridge Assessment is the brand name of University of Cambridge Local Examinations Syndicate (UCLES), which is itself a department of the University of Cambridge.